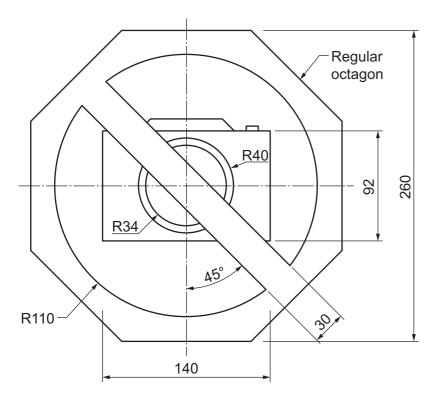


A3 A sign forbidding the taking of photographs is shown below.




- (a) Complete the half size view of the sign in the space provided to the right by drawing:
 - (i) the outer border with diagonal bar


[6] [4]

(ii) the camera image.

The sign will be made in two parts as shown below.



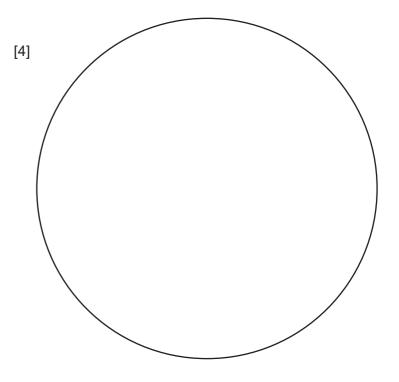
Part A: The outer border with diagonal bar is made from 3 mm thick red acrylic and goes in front of the backboard.



Part B: The backboard has a black image on white 3 mm thick acrylic and goes behind Part A.

(b) Another backboard is needed for a 'NO FOOD OR DRINK' sign.

Design a suitable image for the backboard in the circle provided.



0445/21 © UCLES 2019

May/June 2019

1 hour